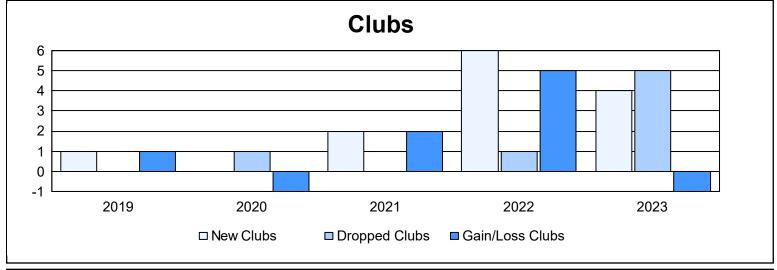
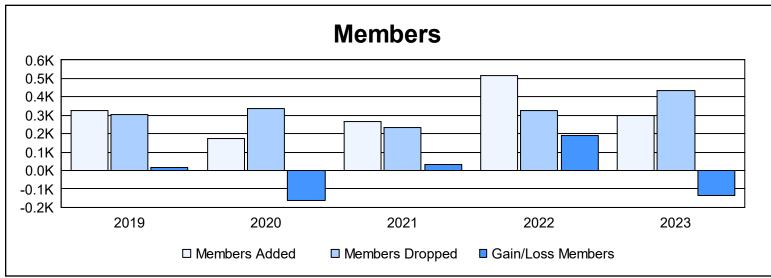
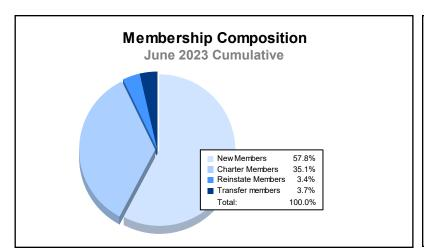
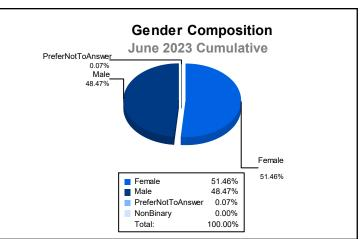
District LB 4 As of June 2023 Cumulative

| Year | New Clubs | Dropped Clubs | Gain/ Loss Clubs | New Members | Charter Members | Reinstate Members | Transfer Members | Total Member Added | Total Members Dropped | Gain/ Loss Members |
|-----------|--------------|------------------|------------------------|----------------|--------------------|----------------------|---------------------|--------------------------|-----------------------------|--------------------------|
| 2018-2019 | 1 | 0 | 1 | 264 | 37 | 10 | 12 | 323 | 305 | 18 |
| 2019-2020 | 0 | 1 | -1 | 134 | 5 | 21 | 11 | 171 | 336 | -165 |
| 2020-2021 | 2 | 0 | 2 | 190 | 56 | 9 | 11 | 266 | 236 | 30 |
| 2021-2022 | 6 | 1 | 5 | 221 | 212 | 71 | 13 | 517 | 328 | 189 |
| 2022-2023 | 4 | 5 | -1 | 171 | 104 | 10 | 11 | 296 | 434 | -138 |
| Average | 3 | 1 | 1 | 196 | 83 | 24 | 12 | 315 | 328 | -13 |









MBR0065 Page 2 of 2 5/10/2024 0:27:42PM